LED Strip COB Connector



General

Width (mm)	10
Height (mm)	4
Material	PVC, Flexible copper
Weight (g)	4
Wire Type	2x0.5mm2

(E

Disclaimer

Due to the technical evolution and improvement of our products, the data provided in this document may be updated on a regular basis, and as such, confirmation of this information is strongly recommended prior to the order process. OneEightyOne is not responsible for any discrepancies in this document following changes in our products. We reserve the right to make technical changes to our products and to change information, at its sole discretion, without notice.

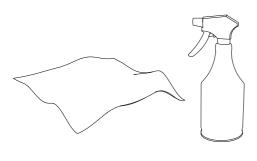
181

oneeighty one.com

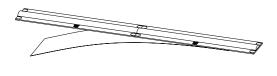
Important:

- Make sure power is disconnected during installation or maintenance
- Do not light up the strip when it's on the reel
- Keep cables and the LEDstrip protected from sharp objects to prevent damage
- Do not fix the LEDstrip onto wood or powdercoated material
- Align polarity when connecting the LEDstrip
- Do not twist, bend or fold the LEDstrip at sharp edges

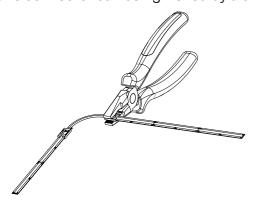
1. Prepare the mounting surface by removing dirt, debris or moisture.



3. Remove the backing by peeling it off.

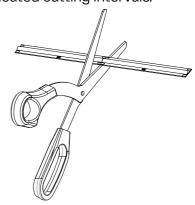


5. When using the cable connector, make sure the connector is properly connected to the strip. The connector can be tightened by a crimping tool.

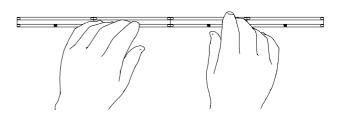


2

The LEDstrip can be cut to size at the indicated cutting intervals.



4.
Fix onto the surface by gently pushing the LEDstrip. Make sure no air pockets will form underneath the LEDstrip.



Tips: Use 3M Primer on the mounting surface for better bonding.

Before powering the system, check if all polarities are aligned.

Disclaimer

Due to the technical evolution and improvement of our products, the data provided in this document may be updated on a regular basis, and as such, confirmation of this information is strongly recommended prior to the order process. OneEightyOne is not responsible for any discrepancies in this document following changes in our products. We reserve the right to make technical changes to our products and to change information, at its sole discretion, without notice.

n our d to

oneeighty one.com