

General

Product Type	Constant Voltage Driver	
Length (mm)	292	
Width (mm)	43	
Height (mm)	30	
Housing Color	White	
Housing Material	Plastic	
Mounting	Surface mounted	
Weight (g)	300	

Electronics

Input Domain	AC	
Input Voltage	220 ~ 240V AC	
Output Voltage	24V DC	
Output Current Max. (A)	4.17	
Output Power Range (W)	0~100	
Output Power (W)	100W @ 24V	
Power Factor at Full Load	+0.98 @ 230VAC	
Power Supply	Internal	
LED Outputs	1	
Anti Surge	L-N: 2kV	
Efficiency	93%	
Leakage current max. (mA)	0.5	
Standby Power Loss Max. (W)	0.5	
Input Frequency	50 ~ 60Hz	
Inrush Current	45A @ 230VAC	

Lighting

Color Range Single	e Color
--------------------	---------

Control

Output Signal	PWM-CV
Control	O-10V
Dimming Range	O~100%
Number of Channels	1

Protection

Protection Class I

Environmental

Operating Temperature	-20 ~ +50 °C
Ingress Protection	IP20

(€ IP20

Disclaimer

Due to the technical evolution and improvement of our products, the data provided in this document may be updated on a regular basis, and as such, confirmation of this information is strongly recommended prior to the order process. OneEightyOne is not responsible for any discrepancies in this document following changes in our products. We reserve the right to make technical changes to our products and to change information, at its sole discretion, without notice.



oneeighty one.com



LED Intelligent Driver

- Dimming interface: 0-10V(1-10V/10V PWM/RX), Push DIM
- Built-in SCM, dimming curve and smoothing time of power on can be customized.
- $\bullet~$ Dimming range from 0-100%, LED start at 0.1% possible.
- Automatic recognition of 0-10V, 1-10V input signal.
- $\bullet\,$ 0~100% flicker-free, achieve the level of exemption assessment.
- Over-heat / Over voltage / Over load / Short circuit protection, recover automatically.
- Full protective plastic housing.
- Compliant with Safety Extra Low Voltage standard.
- Suitable for indoor I/II/III type lamps application.











IEEE 1789

Flicker-free



Achieve the exemption level.





Dimmable: 0.1%-100%



5 in 1 dimming

Push DIM














Specification

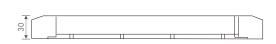
Model		LM-75-12-G1A2	LM-75-24-G1A2	LM-100-24-G1A2
	Output Voltage	12Vdc	24Vdc	
	Output Voltage Range	12Vdc ±0.5Vdc	24Vdc ±0.5Vdc	
	Output Current	Max. 6.25A	Max. 3.125A	Max. 4.17A
	Output Power	Max. 75W		Max. 100W
ОИТРИТ	Output Power Range	0~75W		0~100W
	Strobe Level	High frequency exemption level.		
	Dimming Range	0~100%, dimming depth: Max. 0.1%		
	Overload Power Limitation	≥102%		
	Ripple & Noise	≤200mV ≤300mV		
	PWM Frequency	≤3600Hz		
	Dimming Interface	0-10V(1-10V/10V PWM/RX), Push DIM		
	Input Voltage	220-240Vac		
	Frequency			
	Input Current	Max. 0.4A/230Vac		Max. 0.5A/230Vac
	Power Factor	PF>0.97/230Vac, at full load		PF>0.98/230Vac, at full load
INPUT	THD	≤14% at 230Vac, at full load		≤12% at 230Vac, at full load
	Efficiency (typ.)	91%	92%	93%
	Inrush Current(typ.)	Cold start 30A at 230Vac		Cold start 45A at 230Vac
	Control surge capability	L-N:2KV		
	Leakage Current	Max. 0.5mA		
	Working Temperature	ta: -20°C ~ 50°C tc: 80°C		
	Working Humidity	20 ~ 95%RH, non-condensing		
ENVIRONMENT	Storage Temp., Humidity	-40°C ~ 80°C, 10~95%RH		
	Temp. Coefficient	±0.03%/°C (0-50°C)		
	Vibration	10~500Hz, 2G 12min./1cycle, period for 72min. each along X, Y, Z axes.		
	Over-heat Protection	Intelligently adjusting or turning off the output current if the PCB temperature ≥110°C, auto recovers.		
PROTECTION	Over Voltage Protection	Shut down the output when non-load voltage ≥13V, re-power on to recover after fault condition is removed.	Shut down the output when non-load voltage≥26V, re-power on to recover after fault condition is removed.	
	Over Load Protection	Shut down the output when current load≥102%, auto recovers.		
	Short Circuit Protection	Shut down automatically if short circuit occurs, auto recovers.		
SAFETY & EMC	Withstand Voltage	I/P-0/P: 3750Vac		
	Isolation Resistance	I/P-0/P: 100MΩ/500VDC/25°C/70%RH		
	Safety Standards	IEC/EN61347-1, IEC/EN61347-2-13		
	EMC Emission	EN55015, EN61000-3-2 Class C, IEC61000-3-3		
	EMC Immunity	EN61000-4-2,3,4,5,6,8,11 EN61547		
	Strobe Test Standard	IEEE 1789		
OTHERS	Dimension	293×43×30mm(L×W×H)		
	Packing	296×44×33mm(L×W×H)		
	Weight(G.W.)	300g±10g		

^{*} The driver is suitable for connecting resistor current-limiting LED fixture (e.g. LED strip). The instantaneous surge current will be several times increased if connecting built-in constant current IC current-limiting LED fixtures, the driver will activate the overloaded protection (hiccups flickering). When you order, please remark controlling the constant current LED fixture (e.g. MR16 lamp, underground light, LED wall washer, constant current LED strip, etc.), then we can prepare the special programs.

Dimensions

Unit: mm





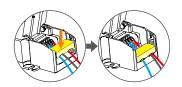


Wiring Diagram



Application of Protective Cover

Wire pressing board:



Push the wire pressing board to fix the wire.



Push outward the side plate, meanwhile use the tool to uninstall the wire pressing board.

Uninstall protective cover:



Break off the bottom left and right to remove the protective cover.

Push Dimming



Reset switch

- On/off control: Short press.
- Stepless dimming: Long press.
- With every other long press, the light level goes to the opposite direction.
- Dimming memory: Brightness will be the same as previously adjusted when turning off and on again.

Relationship Diagrams

