





FC (RoHS 质保5年)





Main Characteristics

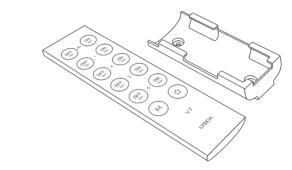
V7 RERGB Remote Control

Remote Option: RGB. 4 zones control Working Voltage: 3Vdc (Battery CR2032)

Wireless Signal: RF 2.4GHz Working Temperature: -30 ~55

Package Size: L150×W46×H18(mm)

Weight(G.W.): 85a



R4-3A CV Receiver

5~24Vdc Input Voltage:

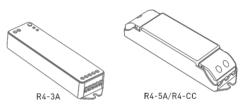
Max Current Loads 3A x 4CH Max 12A

Max Output Power: (0~15W...72W) × 4CH Max. 288A

Working Temperature: -30 ~55

Package Size: L127×W35×H24(mm)

Weight(G.W.): 60a



R4-CC CC Receiver

Input Voltage: 12~48Vdc Output Voltage: 3~46Vdc

CC 350/700/1050mA×4CH Output Current: [1.05W~48.3W×4CH] Max 193.2W Output Power:

-30 ~55 Working Temperature:

Package Size: I 178×W48×H33(mm)

Weight(G.W.): 165a

R4-5A CV Receiver

Input Voltage: 5~24Vdc

5A × 4CH Max. 20A Max Current Load:

Max Output Power: (0~25W...120W) × 4CH Max. 480W


Working Temperature: -30 ~55

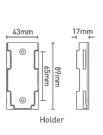
L178×W48×H33(mm) Package Size:

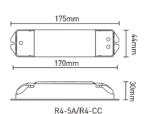
Weight(G.W.): 150a

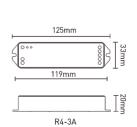
Note: Receiver is sold separately.

Dimensions









Operating Instruction for Remote:

OFF ON ALL ON OFF Short press to turn on/off . Long press to adjust color

OFF ON Zone 1-4 ON ØFF

☆ Scene-mode key

Short press to play Long press to save.

M Mode Kev

Short press to turn on/off .

Long press to adjust color

Short press to switch the dynamic mode

Long press to adjust the speed of dynamic mode

Indicator Light

ON (

ON •

ON •

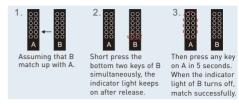
ON •





Match/Clear code between remotes

Match code:



Clear code:



Press the bottom two keys of B simultaneously (about 6 seconds), the indicator light keeps on, deactivated the matching successfully.



Match/Clear code between remote and receiver

Match code:

ID learning Receive 1. Short press "ID learning button" on receiver, the running light keeps on.

2. Press the matching zone key "ON" or "OFF on remote, the running light on receiver flicker several times, match successfully,

The Changing


Mode

2. 7 Colors Jumping

1. RGB Jumping

3 RGB Smooth 4 7 Colors Smooth

Clear code:

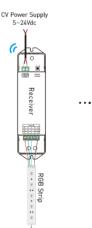


Wiring Diagram:









Attention:

- Please replace battery if the remote becomes insensitive or control distance is shortened.
- · Please take out battery for long time unused.

www.ltech-led.com