



2 4G LED Dimming Controller

FC (







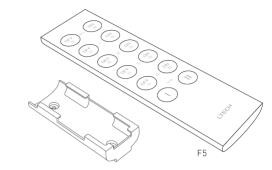
Main Characteristics

F5 RF Dimming Remote Control

Remote Option: Dimming, 4 zones control
Working Voltage: 3Vdc (Battery CR2032)

Wireless Frequency: 2.4GHz
Visual Distance: 20m
Working Temperature: -30 ~55
Package Size: L150×W46×H18[mm]

Weight(G.W.): 80g



F4-3A CV Receiver

Input Voltage: 5~24Vdc

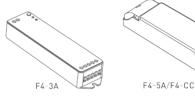
Max Current Load: 3A × 4CH Max. 12A

Max Output Power: 60W/144W/288W[5V/12V/24V]

Working Temperature: -30 ~55

Package Size: L127×W35×H24(mm)

Weight(G.W.): 60g



F4-CC CC Receiver

Input Voltage: 12~48Vdc Output Voltage: 3~46Vdc

Output Current: CC 350/700/1050mA×4CH
Output Power: 1.05W~48.3W×4CH Max 193.2W

Working Temperature: -30 ~55

Package Size: L178×W48×H33(mm)

Weight(G.W.): 165q

F4-5A CV Receiver

Input Voltage: 5~24Vdc

Max Current Load: 5A × 4CH Max. 20A

Max Output Power: 100W/240W/480W(5V/12V/24V)

150a

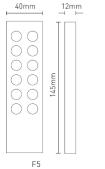
Working Temperature: -30 ~55


Package Size: L178×W48×H33(mm)

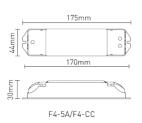
Note: Receiver is sold separately.

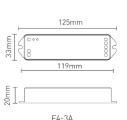
Dimensions

Weight(G.W.):





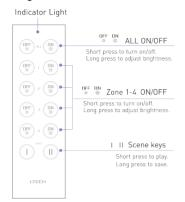









Operating Instruction for Remote:



Match/Clear code between remotes



Press the bottom two keys of B simultaneously (about 6 seconds) until the indicator light keeps on, deactivated matching successfully.

Match/Clear code between remote and receiver

A B

Match code:

Method 1 : Step 1. Power on the receiver, and complete step 2 in 10 seconds. Step 2. Long press the matching zone key "ON", "OFF"

on the remote simultaneously, the lamps flicker several times, the buzzer beep once, match successfully.

Method 2: ID learning button Receiver

receiver, the buzzer beep once.

Step 2. Long press the matching zone key "ON", "OFF" on the remote simultaneously, the lamps flicker several times, the buzzer beep once, match successfully.

Step 1. Short press the ID learning button on the

Clear code.

Method 1:

Power on and off the receiver continuously for 5 times, If the buzzer long beep and lamps flicker twice, deactivate the matching successfully.



Method 2:


Long press "ID learning button" on receiver for 5 seconds, If the lamps flicker twice, deactivate the matching successfully.



Wiring Diagram:









150W LED Mining Light www.ltechonline.com