

#### General

Product Type	Non-dimmable driver
Length (mm)	315
Width (mm)	31
Height (mm)	21
Housing Color	White
Housing Material	Plastic
Mounting	Surface mounted
Weight (g)	260

#### **Electronics**

Input Domain	AC
Input Voltage	220 ~ 240V AC
Input Current max (A)	0.45A @ 230V AC
Output Voltage	12V DC
Output Current Max. (A)	6.25
Output Power Range (W)	0~75
Output Power (W)	75W @ 12V
Power Factor at Full Load	+0.95 @ 230VAC
LED Outputs	1
Efficiency	88%
Leakage current max. (mA)	0.7
Standby Power Loss Max. (W)	0.5
THD (at full load)	15%
Input Frequency	50 ~ 60Hz
Inrush Current	45A @ 230VAC

# Lighting

Color Range Single	e Color
--------------------	---------

# Control

Control	on-off (non dimmable)
Number of Channels	1

#### **Protection**

Overload	Yes	

#### **Environmental**

Storage Temperature	-40 ~ +80 °C
Operating Temperature	-20 ~ +50 °C
Ingress Protection	IP20

CE IP20 5 year warranty

## Disclaimer

Due to the technical evolution and improvement of our products, the data provided in this document may be updated on a regular basis, and as such, confirmation of this information is strongly recommended prior to the order process. OneEightyOne is not responsible for any discrepancies in this document following changes in our products. We reserve the right to make technical changes to our products and to change information, at its sole discretion, without notice.



oneeighty one.com

## Non-dimmable LED driver (Constant Voltage)

- Independent external LED driver.
- The clamshell design and screwless type for strain-relief.
- High performance, high efficiency, low THD.
- Energy-efficient driver: Efficiency 89%, PF>0.95, THD<15%.
- Innovative thermal management technology intelligently protects the power life.
- Overheat, over voltage, overload, short circuit protection and automatic recovery.
- Isolated LED driver, suitable for indoor light applications of
- Indoor office lighting, decorative lighting, commercial lighting.
- 5-year warranty.
























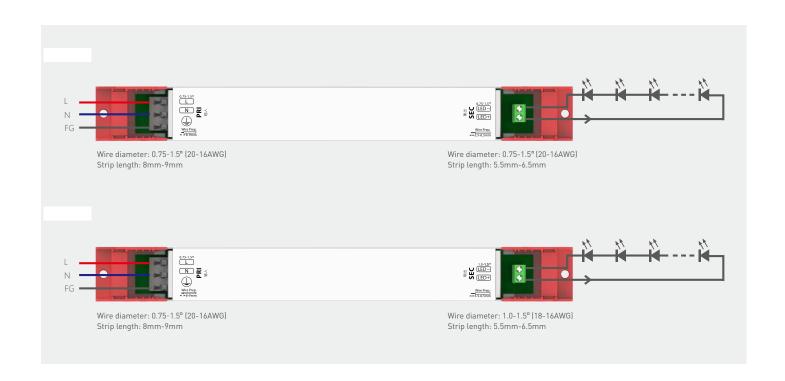




Model		LC-7	5-48-G1N		LC-75-24-G1N		LC-75-12-G1N	
	Output Voltage	48Vdc	(Max)		24Vdc (Max)		12Vdc (Max)	
-	Output Voltage Range	48Vdc	± 0.5Vdc		24Vdc ± 0.5Vdc		12Vdc ± 0.5Vdc	
-	Output Current	Max 1.	56A		Max 3.125A		Max 6.25A	
OUTPUT	Output Power	Max. 75W						
-	Output Power Range	0-75W						
-	Overload Power Limitation	<b>≽</b> 102%						
	Input Voltage	220-240Vac						
	Frequency	50/60Hz						
	Input Current	0.5A/200Vac; 0.45A/230Vac; 0.4A/264Vac						
	Power Factor	PF>0.95/230Vac (at full load)						
INPUT	THD	200Vac@THD < 22%, 230Vac@THD < 15%, 264Vac@THD < 15%						
	Efficiency (typ.)	89% 88%						
	Standby Power Consumption	< 0.5W						
	Inrush Current	Cold s	tart 45A/230Vac (Test tv	vidth =400us unde	er 50% Ipeak)			
	Anti Surge	L-N: 1	KV		·			
	Leakage Current	Max. 0	Max. 0.7mA					
	Working Temperature ta: -20~50°C tc: 90°C							
	Working Humidity	20-95%RH; non-condensing						
ENVIRONMENT	Storage Temperature, Humidity	-40~80°C, 10-95%RH						
	Temperature Coefficient	±0.03%/°C (-20~50°C)						
	Vibration 10–500Hz, 2G 12min/1cycle, 72 min for X, Y and Z axes respectively							
	Overheat Protection	According to the PCB temperature exceeding the standard condition (>110°C), automatically shut down						
PROTECTION	Overvoltage Protection	Shut down the output when non-load voltage  >54V, and recover automatically  >28V, and recover automatically  >28V, and recover automatically						
T KOTZOTION	Overload Protection	Shut d	Shut down the output when current load>102%, and recover automatically					
	Short Circuit Protection	Enter	Enter hiccup mode if short circuit occurs, and recover automatically					
	Withstand Voltage	I/P-0/P: 3750Vac						
	Isolation Resistance	I/P-0/P: 100MΩ/500VDC/25°C/70%RH						
		ccc	China	GB19510.1, GB	19510.14			
		TUV	Germany	EN61347-1, EN61347-2-13, EN62493				
		СВ	CB member states	es IEC61347-1, IEC61347-2-13				
	Safety Standards	CE	European Union	EN61347-1, EN61347-2-13, EN62384				
	Salety Standards	KC	Korea	Korea KC61347-1, KC61347-2-13				
		EAC	C Russia IEC61347-1, IEC61347-2-13					
SAFETY &		UKCA	Britain	BS EN 61347-2	-13:2014+A1:2017 BS EN 61347-1:201	5+A1:2021		
EMC		ENEC	Europe					
	EMC Emission	CCC	China	GB/T17743, GB17625.1				
		CE	European Union	EN55015, EN61000-3-2, EN61000-3-3, EN61547				
		KC	Korea	KN15, KN61547				
		EAC	Russia	IEC62493, IEC6	1547, EH55015			
		UKCA	Britain	BS EN IEC 55015:2019/A11:2020, BS EN 61547:2009, BS EN IEC 61000-3-2:2019, BS EN 61000-3-3:2013/A1:20				
	EMC Immunity	EN61000-4-2,3,4,5,6,8,11, EN61547						
	Dimensions	315×31×21mm(L×W×H)						
OTHERS	Package size	318×33×24mm(L×W×H)						
	Gross weight(G.W)	260g±	10g					
				-	01 —		www.ltech-led.com	

Unit: mm







1. Prepare a screwdriver with a 0.6mm bit.



2. Pry up the protective housing in the side plate position with a tool.



3. Pry up the side edge of the tension plate with a tool to remove it.



4. Use a screwdriver to connect electrical wires as wiring diagram shows.

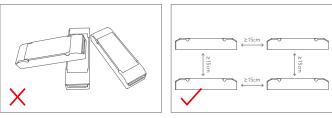


5. Press down the tension plate to fix the electrical

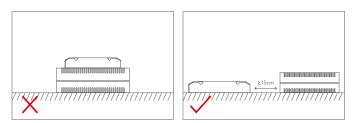


6. Close the protective housing.

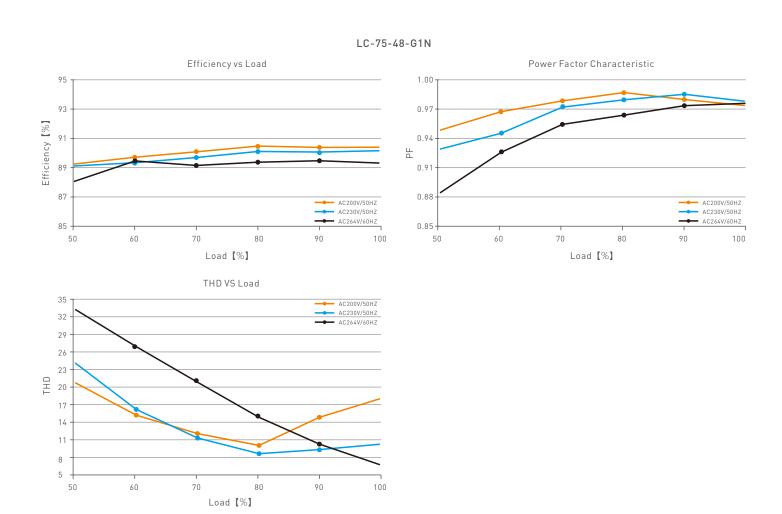
# **Installation Precautions**

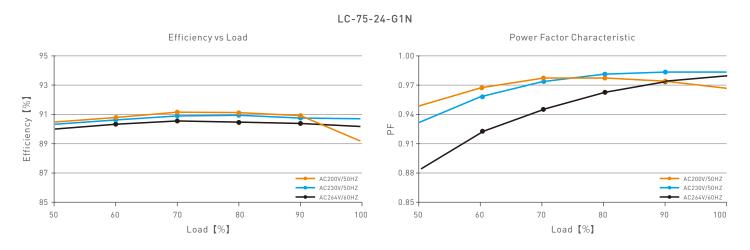


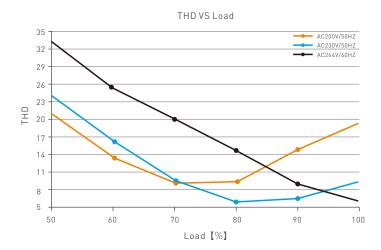
Please do not stack the products. The distance between two products should be  $\geqslant$  15cm so as not to affect heat dissipation and the lifespan of the products.

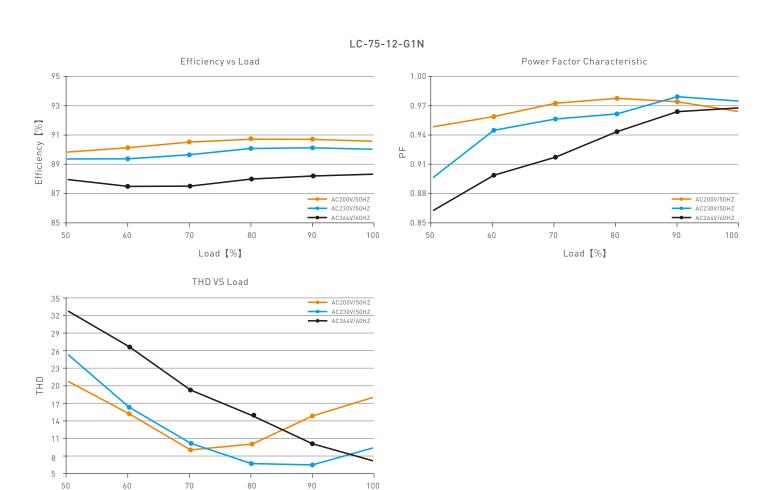


Please not place the products on LED drivers. The distance between the product and the driver should be  $\geqslant$ 15cm so as not to affect heat dissipation and shorten the lifespan of the products.









- Products shall be installed by qualified professionals.
- LTECH products are non-waterproof (special models excepted). Please avoid the sun and rain. When installed outdoors, please ensure it is mounted in a water proof enclosure.
- Good heat dissipation will extend the working life of products. Please ensure good ventilation.
- Please check if the working voltage used complies with the parameter requirements of products.

Load [%]

- The diameter of wire used must be able to load the light fixtures you connect and ensure the firm wiring.
- · Before you power on products, please make sure all the wiring is correct in case of incorrect connection that causes damage to light fixtures.
- If a fault occurs, please do not attempt to fix products by yourself. If you have any question, please contact your suppliers.
- \* This manual is subject to changes without further notice. Product functions depend on the goods. Please feel free to contact our official distributors if you have any question.

- Warranty periods from the date of delivery: 5 years.
- Free repair or replacement services for quality problems are provided within warranty periods.

#### Warranty exclusions below

- · Beyond warranty periods.
- $\bullet \quad \text{Any artificial damage caused by high voltage, overload, or improper operations}.$
- · Products with severe physical damage.
- $\bullet\ \$  Damage caused by natural disasters and force majeure.
- Warranty labels and barcodes have been damaged.
- No any contract signed by LTECH.
- 1. Repair or replacement provided is the only remedy for customers. LTECH is not liable for any incidental or consequential damage unless it is within the law.
- $2. \ \, \mathsf{LTECH} \, \mathsf{has} \, \mathsf{the} \, \mathsf{right} \, \mathsf{to} \, \mathsf{amend} \, \mathsf{or} \, \mathsf{adjust} \, \mathsf{the} \, \mathsf{terms} \, \mathsf{of} \, \mathsf{this} \, \mathsf{warranty}, \, \mathsf{and} \, \mathsf{release} \, \mathsf{in} \, \mathsf{written} \, \mathsf{form} \, \mathsf{shall} \, \mathsf{prevail}.$

# **Update Log**

Version	Updated Time	Update Content	Updated by
A1	2021.12.10	Update product silk screen	Liu Weili

- 05 -